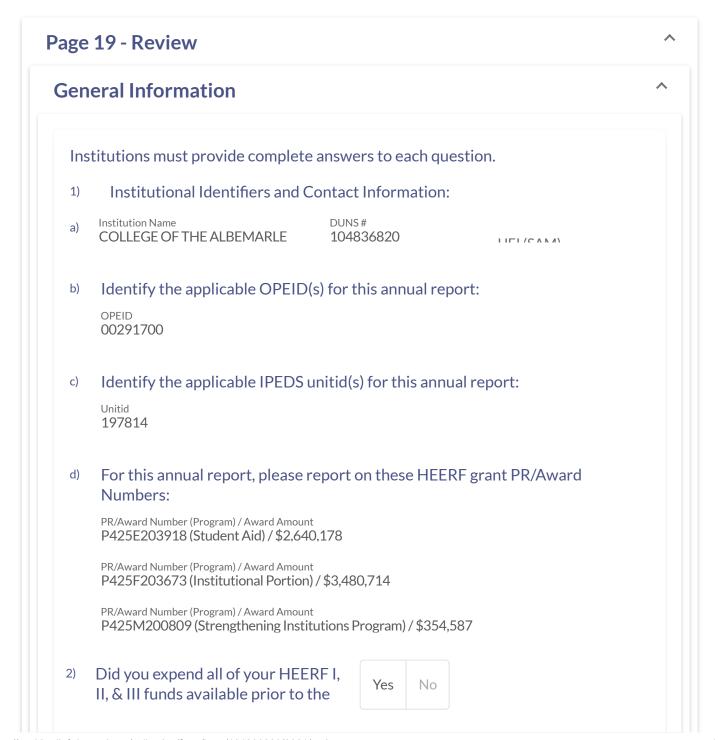


ESF / ESF Reporting / HEER - 104836820 - Year Two - Page 19 - Review

HEER

Recipient Reporting Data Collection -Year Two

Submitted: adawson@albemarle.edu - 3/21/2023, 3:33:39 PM



end of the reporting period, making this your final annual report?

Websites

^

- 3) Reporting on institution websites:
 - a) HEERF quarterly reporting webpage URL:

Quarterly Reporting URL

https://www.albemarle.edu/student-resources/campus-safety-security/updates/

b) Student Portion Reporting: Provide all active website URLs posted by your campus, or by the institution on behalf of your campus(es), as required by the public posting requirement from the May 13, 2021 notice in the Federal Register for the student portion including any active URLs that provide archived information.

Student Portion URL

https://www.albemarle.edu/wp-content/uploads/cares-grant.pdf

See https://www.federalregister.gov/d/2021-10196.

Institutional Portion, (a)(1), (a)(2), and (a)(3) reporting: Provide all active website URLs posted by your campus, or by the institution on behalf of your campus(es), as required by the Quarterly Public Reporting Form for (HEERF I, II, III) (a)(1), (a)(2), and (a)(3) Institutional Portion including any active URLs that provide archived information.

Institutional Portion URL

https://www.albemarle.edu/wp-content/uploads/cares-grant-college-funds.pdf

See https://www2.ed.gov/about/offices/list/ope/heerfreporting.html.

How Aid Helped

 \wedge

- 4) How has HEERF helped your institution and your students?
 - a) HEERF enabled my institution to continue offering planned programs (i.e., programs of study listed in our course catalog) that were at risk of discontinuation due to pandemic-related factors

Strongly disagree Disagree Neutral Agree Strongly agree N/A Unable to Determine

b) HEERF enabled my institution to keep student net prices similar to prepandemic levels

Strongly disagree Disagree Neutral Agree Strongly agree N/A Unable to Determine

Net price refers to costs covered by students and their families and is calculated by adding tuition, fees, books, supplies, and living costs and subtracting grant and/or scholarship aid (e.g., Pell grants, school-based grants, merit scholarships)

c) HEERF enabled my institution to keep students enrolled by providing them with electronic devices and Internet access

Strongly disagree Disagree Neutral Agree Strongly agree N/A Unable to Determine

d) HEERF enabled my institution to keep students enrolled who were at risk of dropping out due to pandemic-related factors by providing direct financial support to students

Strongly disagree Disagree Neutral Agree Strongly agree N/A Unable to Determine

e) HEERF enabled my institution to keep faculty, staff, employees, and contractors at full salary levels who were at risk of unemployment due to pandemic-related factors

Strongly disagree Disagree Neutral Agree Strongly agree N/A Unable to Determine

f) HEERF enabled my institution to purchase COVID tests, health screening, and the healthcare needed to help students and faculty

Strongly disagree Disagree Neutral Agree Strongly agree N/A Unable to Determine

Aid Determination

5) How did your institution determine which students received emergency financial aid grants to students and how much each student would receive? Please indicate if any of the following strategies were used at least once during the reporting period

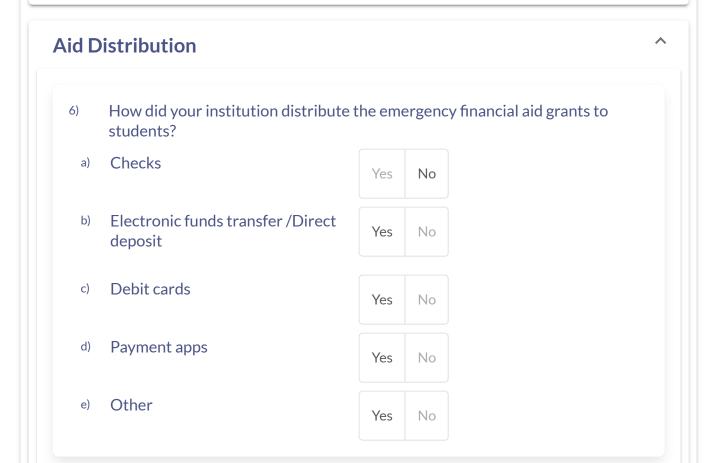
a)	Did you ask students to apply for funds?		Yes	No	
i)	d	id you use that application to etermine the amount of a	Yes	No	
_		audent's emergency financial aid rant?			
	1)	What needs did you prioritize to student's award?	deter	mine t	ne amount of th
	a)	Food	Yes	No	
	b)	Housing	Yes	No	
	c)	Course materials (non-technology)	Yes	No	
	d)	Technology	Yes	No	
	e)	Health care	Yes	No	
	f)	Child care	Yes	No	
	g)	Transportation	Yes	No	
	h)	Lost income (e.g., Loss of Employment/Reduced Income)	Yes	No	
	i)	Other	Yes	No	
	S	Did your application require	Yes	No	
		locumentation of their needs or lifficulty meeting expenses?			
b)		you use any institutional ninistrative data (pre-existing	Yes	No	

data that did not come from a HEERF-specific application form) in determining the amount of funds awarded to students?

Which of these student factors did you prioritize in the grant determination process? Enrollment intensity (i.e., full-Yes No time/part-time status, number of credits the student is taking, etc.) Location (i.e., branch campus) Yes No Pell Grant eligibility 3) No Yes **FAFSA** data elements 4) Yes No a) Which FAFSA data elements did you use? **FAFSA Family Income** i) Yes No **Estimated Family** Yes No Contribution Independent/Dependent Yes No status 5) On-campus/distance Yes No education status On-campus/off-campus living Yes No arrangements Academic level Yes No 8) Other Yes No

Did your institution use a specific methodology to calculate award amounts that is captured in a flowchart, set of equations, a formula, or other documentation?







Emergency Grants - Guidance

instructions, directions, or guidance to students (e.g., FAQs) about the emergency financial aid grants upon disbursement?



Upload PDF/MS Word document instructions, directions, or guidance. Include screenshots of relevant websites

The grantee has uploaded 1 file(s) in response to this question.

File Name	Size	Last Modified
heerf student communications 2021 annual report.docx	17.0 KB	4/22/2022, 12:47:37 PM

Emergency Grants - Counts, Student, and Institution Funds

- ^
- What percentage of students received emergency grants and how much did students receive in emergency grants by fund type and student type?

 Note: Institutions must provide complete answers to each question.
- a) Complete the following table:

When IPEDS definitions apply (categories labeled with "(IPEDS categories)" in the form), use the same category for each student that is used to report to IPEDS. For the second and third annual HEERF reports (reporting on calendar years 2021 and 2022 in early 2022 and early 2023 respectively), if a student is not reported to IPEDS, for example because they are not enrolled for credit in courses that could lead to an award, then report that student under "Students not categorized in IPEDS." In the fourth, and fifth annual HEERF reports "Students not categorized in IPEDS" will no longer be an option in the form and institutions will need to track all of their students (regardless of if they would be included in IPEDS enrollment counts) and categorize them using the IPEDS classification methodology

Emergency Financial Aid Grants Awarded to Students: Report only disbursements related to Emergency Financial Aid Grants including using those grants to satisfy outstanding accounts. Any disbursements unrelated to Emergency Financial Aid Grants should not be included in the reported expenditures

	Undergraduate ₆ full-time ₇ Pell grant recipients ₈	Undergraduate ₆ full-time ₇ Non- Pell grant recipients ₉	Undergraduate ₆ part-time Pell grant recipients	Undergraduate ₆ part-time Non- Pell grant recipients	G f re
Number of Students How many students were enrolled? (unduplicated count for the reporting period)	Number 249	Number 701	Number 521	Number 6,069	Nu O

	Undergraduate ₆ full-time ₇ Pell grant recipients ₈	Undergraduate ₆ full-time ₇ Non- Pell grant recipients ₉	Undergraduate ₆ part-time Pell grant recipients	Undergraduate ₆ part-time Non- Pell grant recipients	G f re
Number of HEERF Student Recipients - Emergency Grants to Students (unduplicated) How many students received HEERF emergency financial aid grants? (unduplicated across all HEERF sections)	Number	Number	Number	Number	Nu
	181	699	420	3,365	O
HEERF (a)(1) Student Aid Portion Amount Disbursed What was the amount disbursed directly to students as Emergency Financial Aid Grants?	Amount	Amount	Amount	Amount	Am
	\$ 222,062.00	\$ 274,405.52	\$ 428,609.00	\$ 1,215,818.48	\$(
HEERF (a)(1) Student Aid Portion Amount Disbursed What was the amount of Emergency Financial Aid Grants	Amount	Amount	Amount	Amount	Am
	\$0.00	\$0.00	\$0.00	\$0.00	\$C

	Undergraduate ₆ full-time ₇ Pell grant recipients ₈	Undergraduate ₆ full-time ₇ Non- Pell grant recipients ₉	Undergraduate ₆ part-time Pell grant recipients	Undergraduate ₆ part-time Non- Pell grant recipients	G f re
applied to satisfy student's outstanding account balance upon receiving affirmative written consent from students to do so? If funds were not used for this purpose, report \$0. Include only amounts that benefited students who directly received Emergency Financial Aid Grants.					
HEERF (a)(1) Institutional Portion Amount Disbursed What was the amount disbursed directly to students as Emergency Financial Aid Grants?	Amount \$ 11,561.00	Amount \$ 0.00	Amount \$ 0.00	Amount \$ 0.00	Am \$(
HEERF (a)(1) Institutional					

	Undergraduate ₆ full-time ₇ Pell grant recipients ₈	Undergraduate ₆ full-time ₇ Non- Pell grant recipients ₉	Undergraduate ₆ part-time Pell grant recipients	Undergraduate ₆ part-time Non- Pell grant recipients	G f r€
Portion Amount Disbursed What was the amount of Emergency Financial Aid Grants applied to satisfy student's coutstanding account balances? If funds were not used for this courpose, report \$0. Include only amounts that benefited students who directly received Emergency	Amount \$ 0.00	Amount \$0.00	Amount \$ 0.00	Amount \$ 0.00	Am \$(

⁶For students in both undergraduate and graduate categories, classify as a graduate student.

Emergency Grants - (a)(2), (a)(3), and (a)(4) Funds

What percentage of students received emergency grants and how much did students receive in emergency grants by fund type and student type?

Note: Institutions must provide complete answers to each question.

 $^{^{7}\}mbox{For students}$ who had multiple enrollment intensities, classify as full-time.

 $^{^{8}}$ Designate the student as a Pell grant recipient if the student was a Pell grant recipient at any time within the applicable reporting period.

⁹Includes non-FAFSA filers.

a) Complete the following table:

When IPEDS definitions apply (categories labeled with "(IPEDS categories)" in the form), use the same category for each student that is used to report to IPEDS. For the second and third annual HEERF reports (reporting on calendar years 2021 and 2022 in early 2022 and early 2023 respectively), if a student is not reported to IPEDS, for example because they are not enrolled for credit in courses that could lead to an award, then report that student under "Students not categorized in IPEDS." In the fourth, and fifth annual HEERF reports "Students not categorized in IPEDS" will no longer be an option in the form and institutions will need to track all of their students (regardless of if they would be included in IPEDS enrollment counts) and categorize them using the IPEDS classification methodology

Emergency Financial Aid Grants Awarded to Students: Report only disbursements related to Emergency Financial Aid Grants including using those grants to satisfy outstanding accounts. Any disbursements unrelated to Emergency Financial Aid Grants should not be included in the reported expenditures

	Undergraduate ₆ full-time ₇ Pell grant recipients ₈	Undergraduate ₆ full-time ₇ Non- Pell grant recipients ₉	Undergraduate ₆ part-time Pell grant recipients	Undergraduate ₆ part-time Non- Pell grant recipients	Grad full-t recipi
HEERF (a)(2) Amount Disbursed (HBCUs, TCCUs, MSIs, and SIP) What was the amount disbursed directly to students as Emergency Financial Aid Grants? If funds were not used for this purpose, report \$0.	Amount \$ 0.00	Amount \$ 0.00	Amount \$ 0.00	Amount \$ 0.00	Amount \$ 0.00
HEERF (a)(2) Amount Disbursed (HBCUs, TCCUs, MSIs, and SIP) What was	Amount \$ 0.00	Amount \$ 0.00	Amount \$ 0.00	Amount \$ 0.00	Amount \$ 0.00

	Undergraduate ₆ full-time ₇ Pell grant recipients ₈	Undergraduate ₆ full-time ₇ Non- Pell grant recipients ₉	Undergraduate ₆ part-time Pell grant recipients	Undergraduate ₆ part-time Non- Pell grant recipients	Gradı full-t recipi
the amount					
of					
Emergency					
Financial					
Aid Grants					
applied to					
satisfy					
student's					
outstanding					
account					
balances?					
If funds were not					
used for this					
purpose, report					
\$0. Include only					
amounts that					
benefited					
students who					
directly received					
Emergency					
Financial Aid					
Grants.					

⁶For students in both undergraduate and graduate categories, classify as a graduate student.

Emergency Grants - Min/Max, Calculated Totals, and Averages

- ^
- What percentage of students received emergency grants and how much did students receive in emergency grants by fund type and student type?

 Note: Institutions must provide complete answers to each question.
- a) Complete the following table:

 $^{^{7}}$ Students that are not considered undergraduate or graduate students, for example, non-credit students.

⁸For students who had multiple enrollment intensities, classify as full-time.

⁹Designate the student as a Pell grant recipient if the student was a Pell grant recipient at any time within the applicable reporting period.

When IPEDS definitions apply (categories labeled with "(IPEDS categories)" in the form), use the same category for each student that is used to report to IPEDS. For the second and third annual HEERF reports (reporting on calendar years 2021 and 2022 in early 2022 and early 2023 respectively), if a student is not reported to IPEDS, for example because they are not enrolled for credit in courses that could lead to an award, then report that student under "Students not categorized in IPEDS." In the third, fourth, and fifth annual HEERF reports "Students not categorized in IPEDS" will no longer be an option in the form and institutions will need to track all of their students (regardless of if they would be included in IPEDS enrollment counts) and categorize them using the IPEDS classification methodology

Emergency Financial Aid Grants Awarded to Students: Report only disbursements related to Emergency Financial Aid Grants including using those grants to satisfy outstanding accounts. Any disbursements unrelated to Emergency Financial Aid Grants should not be included in the reported expenditures

	Undergraduate ₆ full-time ₇ Pell grant recipients ₈	Undergraduate ₆ full-time ₇ Non- Pell grant recipients ₉	Undergraduate ₆ part-time Pell grant recipients	Undergraduate ₆ part-time Non- Pell grant recipients	Gradu full-ti recipio
Minimum and maximum award Minimum (non-zero amount) combined (combined across HEERF funds) amount awarded to any one student who received any HEERF funds.	Amount \$ 346.00	Amount \$ 346.00	Amount \$ 346.00	Amount \$ 346.00	Amount \$ 0.00
Minimum and maximum award Maximum combined (combined across HEERF funds)	Amount \$ 2,546.00	Amount \$ 2,346.00	Amount \$ 2,546.00	Amount \$ 2,346.00	Amount \$0.00

	Undergraduate ₆ full-time ₇ Pell grant recipients ₈	Undergraduate ₆ full-time ₇ Non- Pell grant recipients ₉	Undergraduate ₆ part-time Pell grant recipients	Undergraduate ₆ part-time Non- Pell grant recipients	Gradu full-ti recipie
amount awarded to any one student who received any HEERF funds.					
HEERF Amount of Grants Disbursed What was the amount of grants disbursed to students through all HEERF funds?	Amount \$233,623.00	Amount \$274,405.52	Amount \$428,609.00	Amount \$1,215,818.48	Amount \$0.00
Average HEERF Amount Awarded Among students who received HEERF emergency financial aid grants, what was the average award amount	Amount \$1,290.73	Amount \$392.57	Amount \$1,020.50	Amount \$361.31	Amount

	Undergraduate ₆ full-time ₇ Pell grant recipients ₈	Undergraduate ₆ full-time ₇ Non- Pell grant recipients ₉	Undergraduate ₆ part-time Pell grant recipients	Undergraduate ₆ part-time Non- Pell grant recipients	Gradu full-ti recipie
per student?					

⁶For students in both undergraduate and graduate categories, classify as a graduate student.

Emergency Grants - Title IV

- What percentage of students received emergency grants and how much did students receive in emergency grants by fund type and student type?

 Note: Institutions must provide complete answers to each question.
- b) Among the students enrolled in your institution, how many were NOT Title IV eligible throughout their enrollment during the reporting period?

 Enrolled Students Not Eligible
 5.581

Based on the Department's Final Regulations issued on May 14, 2021 (86 FR 26608, available at https://www.federalregister.gov/d/2021-10190), students are not required to be eligible for Title IV student financial aid in order to receive HEERF emergency financial aid grants. Title IV eligibility for this question is based on the number of students for whom the institution has received an Institutional Student Information Record (ISIR) plus the number of students who completed any alternative form developed by the institution. In reporting these data, students should be classified as Title IV eligible if they were determined to be Title IV eligible at any point during the reporting period.

- The percentage of students enrolled in your institution who were NOT Title IV eligible throughout their enrollment during the reporting period is Percentage of Enrolled Students Not Eligible 74.02%
- c) Among students who received emergency financial aid grants, how many were NOT Title IV eligible throughout their enrollment during the reporting period? Students Not Eligible Who Received Grants 2,447

⁷Students that are not considered undergraduate or graduate students, for example, non-credit students.

⁸For students who had multiple enrollment intensities, classify as full-time.

⁹Designate the student as a Pell grant recipient if the student was a Pell grant recipient at any time within the applicable reporting period.

The percentage of students who received emergency financial aid grants who were not Title IV eligible throughout their enrollment during the reporting period is

Percentage of Students Not Eligible Who Received Grants 52.45%

Emergency Grants - Race/Ethnicity

- ^
- What percentage of students received emergency grants and how much did students receive in emergency grants by fund type and student type?

 Note: Institutions must provide complete answers to each question.
 - d) What number of students were enrolled, what number received emergency grants, and how much grant aid did the students receive by IPEDS race/ethnicity categories?

Race/Ethnicity (IPEDS categories)	Enrolled student count (unduplicated)	Number of students who received at least one Emergency Financial Aid Grant (unduplicated)	What was the total amount of Emergency Financial Aid Grants disbursed to students through all HEERF funds?	Average HEERF Amount Awarded
American Indian or Alaska Native	Count	Number	Amount	Amount
	57	31	\$ 16,004.C	\$516.26
Asian	Count	Number	Amount	Amount
	45	40	\$ 16,301.1	\$407.53
Black or African	Count	Number	Amount	Amount
American	1,239	763	\$ 368,225	\$482.60
Hispanic/Latino	Count	Number	Amount	Amount
	323	200	\$ 91,130.3	\$455.65

Native Hawaiian or Other Pacific Islander	Count 16	Number 8	Amount \$ 2,768.0C	Amount \$346.00
White	Count	Number	Amount	Amount
	5,044	3,052	\$ 1,405,37	\$460.48
Two or more races	Count	Number	Amount	Amount
	185	168	\$80,682.C	\$480.25
Race/ethnicity unknown	Count	Number	Amount	Amount
	541	322	\$ 129,886	\$403.37
Nonresident alien	Count	Number	Amount	Amount
	90	81	\$ 30,526.C	\$376.86
Students not categorized in IPEDS	Count O	Number O	Amount \$0.00	Amount

Emergency Grants - Gender and Age

- What percentage of students received emergency grants and how much did students receive in emergency grants by fund type and student type?

 Note: Institutions must provide complete answers to each question.
 - e) What number of students were enrolled, what number received emergency grants, and how much grant aid did the students receive by IPEDS gender categories?

Gender/Age (IPEDS categories)	Enrolled student count (unduplicated)	Number of students who received at least one Emergency Financial Aid Grant (unduplicated)	What was the total amount of grants disbursed to students through all HEERF funds?	Average HEERF Amount Awarded
----------------------------------	---	--	--	---------------------------------------

Men	Count	Number	Amount	Amount
	3,244	1,582	\$ 658,594	\$416.31
Women	Count	Number	Amount	Amount
	4,296	3,083	\$ 1,482,3(\$480.80
Students not categorized in IPEDS	Count O	Number O	Amount \$ 0.00	Amount

f) What number of students were enrolled, what number received emergency grants and how much grant aid did the students receive by IPEDS age categories?

Institutions should follow IPEDS Fall enrollment guidelines (https://nces.ed.gov/ipeds/use-the-data/survey-components/8/fall-enrollment) for when to capture a student's age. For example, institutions operating on a traditional academic year calendar (semester, trimester, quarter, or 4-1-4) report Fall enrollment as of the institution's official fall reporting date or October 15. Institutions operating on a calendar that differs by program or that enrolls students on a continuous basis (referred to as program reporters) report Fall enrollment as students enrolled any time during the period August 1 and October 31.

Ages 25 and older	Count	Number	Amount	Amount
	3,959	1,449	\$ 709,925	\$489.94
Ages 24 and younger	Count	Number	Amount	Amount
	3,581	3,216	\$ 1,430,96	\$444.95
Age not available in administrative records (e.g., IPEDS, FAFSA, etc.)	Count O	Number O	Amount \$ 0.00	Amount

Institutional Expenditures

- 9) Institutional expenditures
- a) Has your institution designated HEERF program funds for a specific purpose or budget objective in future calendar years (for example,



operation and maintenance of plant, academic programs, residential programs, future institutional aid)?

2) If yes, provide the amount designated for a specific purpose or budget objective by calendar year and HEERF program fund

(a)(1) Institutional Portion

Calendar year 2022 \$ 900,000.00

Calendar year 2023

\$0.00

(a)(2) HBCUs, TCCUs, MSIs, SIP

Calendar year 2022 \$ 0.00

Calendar year 2023

\$0.00

(a)(3) FIPSE and SAIHE

Calendar year 2022 \$ 0.00

Calendar year 2023

\$0.00

b) Provide the total amount of HEERF funds expended during the reporting period on each of the following categories:

Providing additional Emergency Financial Aid Grants to students.

Amount in (a)(1) institutional d... \$11,561.00

Amount in (a)(2) dollars, if appli... \$0.00

Amount in (a)(3) dollars, if appli...

\$0.00

Explanatory Notes

Using Emergency Financial Aid Grants to cover student outstanding account balances for costs such as debt forgiveness, room, board, tuition, or fees.

Amount in (a)(1) institutional d... \$0.00

Amount in (a)(2) dollars, if appli...

Amount in (a)(3) dollars, if appli...

\$0.00

\$0.00

Explanatory Notes

Indirect cost recovery/facilities and administrative costs charged on the grants.

Amount in (a)(1) institutional d... $\$\,0.00$ Amount in (a)(2) dollars, if appli... $\$\,0.00$ $\$\,0.00$ Amount in (a)(3) dollars, if appli... $\$\,0.00$

Explanatory Notes

Covering the cost of providing additional technology hardware to students, such as laptops or tablets, or covering the added cost of technology fees.

Amount in (a)(1) institutional d... \$ 94,497.52

Amount in (a)(2) dollars, if appli... \$ 0.00

Amount in (a)(3) dollars, if appli... \$0.00

Explanatory Notes
Laptops & Charging Cart

Providing or subsidizing the costs of high-speed internet to students or faculty to transition to an online environment.

Amount in (a)(1) institutional d... \$960.06

Amount in (a)(2) dollars, if appli... \$0.00

Amount in (a)(3) dollars, if appli... \$ 0.00

Explanatory Notes Hot Spots

Subsidizing off-campus housing costs due to dormitory closures or decisions to limit housing to one student per room; subsidizing housing costs to reduce housing density; paying for hotels or other off-campus housing for students who need to be isolated; paying travel expenses for students who need to leave campus early due to coronavirus infections or campus interruptions.

Amount in (a)(1) institutional d... \$0.00

Amount in (a)(2) dollars, if appli... \$0.00

Amount in (a)(3) dollars, if appli... \$0.00

Explanatory Notes

Subsidizing food service to reduce density in eating facilities, to provide pre-packaged meals, or to add hours to food service operations to accommodate social distancing.

Amount in (a)(1) institutional d... \$ 3,213.04

Amount in (a)(2) dollars, if appli... \$ 0.00

Amount in (a)(3) dollars, if appli... \$ 0.00

Costs related to operating additional class sections to enable social distancing, such as those for hiring more instructors and increasing campus hours of operations.

 $\begin{array}{lll} \mbox{Amount in (a)(1) institutional d...} & \mbox{Amount in (a)(2) dollars, if appli...} & \mbox{Amount in (a)(3) dollars, if appli...} \\ \mbox{\$ 0.00} & \mbox{\$ 0.00} & \mbox{\$ 0.00} \end{array}$

Explanatory Notes

Campus safety and operations.

Including costs or expenses related to the disinfecting and cleaning of dorms and other campus facilities, purchases of personal protective equipment (PPE), purchases of cleaning supplies, adding personnel to increase the frequency of cleaning, the reconfiguration of facilities to promote social distancing, etc.

 $\begin{array}{lll} \mbox{Amount in (a)(1) institutional d...} & \mbox{Amount in (a)(2) dollars, if appli...} & \mbox{Amount in (a)(3) dollars, if appli...} \\ \mbox{$ \$ 6,522.00} & \mbox{$ \$ 0.00} & \mbox{$ \$ 0.00} \end{array}$

Explanatory Notes

Purchasing, leasing, or renting additional instructional equipment and supplies (such as laboratory equipment or computers) to reduce the number of students sharing equipment or supplies during a single class period and to provide time for disinfection between uses.

 $\begin{array}{lll} \mbox{Amount in (a)(1) institutional d...} & \mbox{Amount in (a)(2) dollars, if appli...} & \mbox{Amount in (a)(3) dollars, if appli...} \\ \$\,125,738.00 & \$\,0.00 & \$\,0.00 \end{array}$

Explanatory Notes
Computers & Stations

Purchasing faculty and staff training in online instruction; or paying additional funds to staff who are providing training in addition to their regular job responsibilities.

Amount in (a)(1) institutional d... \$69,231.54

Amount in (a)(2) dollars, if appli... \$ 0.00

Amount in (a)(3) dollars, if appli... \$ 0.00

Explanatory Notes

Faculty Support for Online Instruction

Purchasing, leasing, or renting additional equipment or software to enable distance learning, or upgrading campus wi-fi access or extending open networks to parking lots or public spaces, etc.

Amount in (a)(1) institutional d... \$459,865.63

Amount in (a)(2) dollars, if appli... \$ 0.00

Amount in (a)(3) dollars, if appli... \$0.00

Explanatory Notes

Software, Computers, Web Cameras, Microphones

Implementing evidence-based practices to monitor and suppress coronavirus in accordance with public health guidelines.

Including funding to cover the cost of vaccine distribution.

Amount in (a)(1) institutional d... \$0.00

Amount in (a)(2) dollars, if appli...

Amount in (a)(3) dollars, if appli...

\$0.00 \$0.00

Explanatory Notes

Conducting direct outreach to financial aid applicants about the opportunity to receive a financial aid adjustment due to the recent unemployment of a family member or independent student, or other circumstances, described in section 479A of the Higher Education Act of 1965.

Amount in (a)(1) institutional d... \$0.00

Amount in (a)(2) dollars, if appli... \$ 0.00

Amount in (a)(3) dollars, if appli...

\$0.00

Explanatory Notes

Replacing lost revenue from all sources.

Please see the Department's HEERF Lost Revenue FAQs (March 19, 2021) for more information regarding what may be appropriately included in an estimate of lost revenue.

Amount in (a)(1) institutional d... \$424,420.00

Amount in (a)(2) dollars, if appli...

Amount in (a)(3) dollars, if appli...

\$0.00

Explanatory Notes

Other Uses of (a)(1) Institutional Portion funds.

\$0.00

Amount in (a)(1) institutional d... \$4,002.00

Explanatory Notes

Instructional Supplies, Teleworking Office Supplies, Shipping Costs

\$ 1,003.03

Other uses of (a)(2) or (a)(3) funds, if applicable.

Amount in (a)(2) dollars, if appli...

Amount in (a)(3) dollars, if appli...

\$0.00

\$0.00

Explanatory Notes

Annual Institutional Expenditures for each Program

Amount in (a)(1) institutional d...

Amount in (a)(2) dollars, if appli...

Amount in (a)(3) dollars, if appli...

\$1,200,010.79

\$1,003.03

Total of Institutional Annual Expenditures

Amount in all institutional dollars \$1,201,013.82

Lost Revenue

c) Estimate how much of the lost revenue reported above came from revenue lost from each of the following sources:

These categories are the categories described in Question 3 of the HEERF Lost Revenue FAQs (March 19, 2021, available at https://www2.ed.gov/about/offices/list/ope/heerflostrevenuefaqs.pdf).

Academic Resources

Estimated Amount \$ 0.00

Unpaid student accounts receivable or

receivable or other student account debts (including tuition, fees, and institutional charges)

Estimated Amount \$ 0.00

Room and board

Estimated Amount \$ 0.00

Enrollment declines, including reduced tuition, fees,

and institutional charges

Estimated Amount \$ 128,887.00

Supported research

Estimated Amount \$ 0.00

Summer terms and camps

Estimated Amount \$ 0.00

Auxiliary services sources

Estimated Amount \$ 12,000.00

Cancelled ancillary events

Estimated Amount \$ 0.00

Disruption of food service

Estimated Amount \$ 0.00

Dormitory services

Estimated Amount \$ 0.00

Childcare services

Estimated Amount \$ 0.00

Use of facilities or venues, including external events such as weddings, receptions, or

(other than facilities associated with sectarian instruction or religious worship)

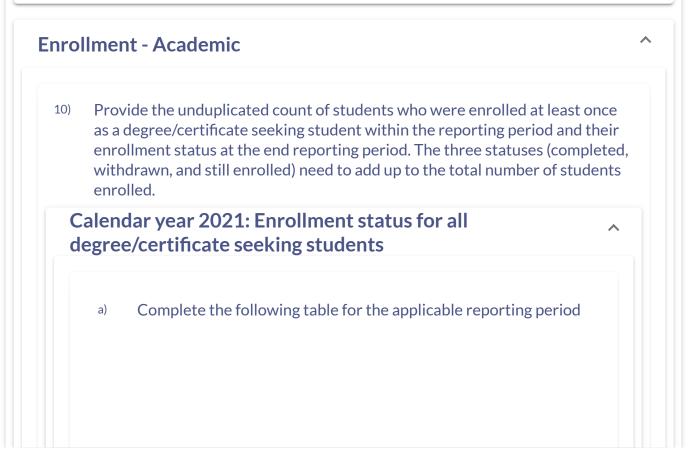
conferences

Estimated Amount \$59,620.00

Bookstore revenue

Estimated Amount \$ 16,000.00

Parking revenue Estimated Amount \$ 0.00	Lease revenue Estimated Amount \$ 0.00	Royalties Estimated Amount \$ 0.00	Other operating revenue Estimated Amount \$ 207,913.00
Total (a)(1) lost revenue funds \$424,420.00	Total (a)(2) lost revenue funds \$0.00	Total (a)(3) lost revenue funds \$0.00	TOTAL LOST REVENUE HEERF \$424,420.00 Estimated amounts need to sum to amounts reported in 9a
d) Briefly describe Brief description State Reversion		g revenue" reported	



	Number of degree/certificate seeking students	Number of degree/certificate seeking students who completed a program at your institution during the reporting period	Number degree/certi seeking stur who did r complete d the report period but still enrolle your institu (i.e., las enrollme record at th of the repo period is n withdraw re
Academic level UNDERGRADUATE STUDENTS For students in both undergraduate and graduate categories, classify as a graduate student	Number	Number	Number
	1,927	397	849
Academic level GRADUATE STUDENTS For students in both undergraduate and graduate categories, classify as a graduate student	Number	Number	Number
	O	O	O
Pell grant status (undergraduates only) PELL GRANT RECIPIENTS Designate the student as a Pell grant recipient if the student was a Pell grant recipient at any time within the applicable reporting period	Number	Number	Number
	767	151	364
Pell grant status (undergraduates only) NON-PELL GRANT RECIPIENTS Designate the student as a Pell	Number	Number	Number
	1,160	246	485

grant recipient if the student was a Pell grant recipient at any time within the applicable reporting period			
Enrollment intensity PART-TIME For students who had multiple enrollment intensities, classify as full-time	Number	Number	Number
	1,331	248	496
Enrollment intensity FULL-TIME For students who had multiple enrollment intensities, classify as full-time	Number	Number	Number
	596	149	353

Calendar year 2020: Enrollment status for all degree/certificate seeking students

^

b) Complete the following table

This table provides a historical comparison point for the current reporting period and since it is historical information it does not have to be updated on an annual basis. Institutions should submit responses in the early 2022 data collection process. However, if institutions need more time, they can submit responses in the early 2023 data collection process

Number of degree/certificate seeking students enrolled during the calendar year Number of degree/certificate seeking students who completed a program at your institution during the calendar year Number degree/certi seeking stud who did recomplet calendar year were still en at your institution last enroll record at the of the caled year is not withdraw record at the wear is not withdraw record at the caled year is not withdraw record at the year is not year.

Academic level UNDERGRADUATE STUDENTS For students in both undergraduate and graduate categories, classify as a graduate student	Number	Number	Number
	2,031	363	947
Academic level GRADUATE STUDENTS For students in both undergraduate and graduate categories, classify as a graduate student	Number	Number	Number
	O	O	O
Pell grant status (undergraduates only) PELL GRANT RECIPIENTS Designate the student as a Pell grant recipient if the student was a Pell grant recipient at any time within the applicable reporting period	Number	Number	Number
	832	154	414
Pell grant status (undergraduates only) NON-PELL GRANT RECIPIENTS Designate the student as a Pell grant recipient if the student was a Pell grant recipient at any time within the applicable reporting period	Number	Number	Number
	1,199	209	533
Enrollment intensity PART-TIME For students who had multiple enrollment intensities, classify as full-time	Number	Number	Number
	1,316	204	533
Enrollment intensity FULL-TIME For students who had multiple enrollment intensities, classify as full-time	Number	Number	Number
	715	159	414

Calendar year 2019: Enrollment status for all degree/certificate seeking students

^

c) Complete the following table

This table provides a historical comparison point for the current reporting period and since it is historical information it does not have to be updated on an annual basis. Institutions should submit responses in the early 2022 data collection process. However, if institutions need more time, they can submit responses in the early 2023 data collection process

	Number of degree/certificate seeking students enrolled during the calendar year	Number of degree/certificate seeking students who completed a program at your institution during the calendar year	Number degree/certi seeking stur who did r complet calendar yes were still en at your institution last enrollr record at th of the cale year is no
Academic level UNDERGRADUATE STUDENTS For students in both undergraduate and graduate categories, classify as a graduate student	Number	Number	Number
	2,139	448	954
Academic level GRADUATE STUDENTS For students in both undergraduate and graduate categories, classify as a graduate student	Number	Number	Number
	O	O	O
Pell grant status (undergraduates only) PELL GRANT RECIPIENTS Designate the student as a Pell	Number	Number	Number
	895	181	437

ESF - ESF	Reporting - HEER - 1048368	320 - Year Two - Page 19 - Re	eview
grant recipient if the student was a Pell grant recipient at any time within the applicable reporting period			
Pell grant status (undergraduates only) NON-PELL GRANT RECIPIENTS Designate the student as a Pell grant recipient if the student was a Pell grant recipient at any time within the applicable reporting period	Number	Number	Number
	1,244	267	517
Enrollment intensity PART-TIME For students who had multiple enrollment intensities, classify as full-time	Number	Number	Number
	1,335	220	506
Enrollment intensity FULL-TIME For students who had multiple enrollment intensities, classify as full-time	Number	Number	Number
	804	228	448

Enrollment - Race

10) Provide the unduplicated count of students who were enrolled at least once as a degree/certificate seeking student within the reporting period and their enrollment status at the end reporting period. The three statuses (completed, withdrawn, and still enrolled) need to add up to the total number of students enrolled.

Calendar year 2021: Enrollment status for all degree/certificate seeking students

a) Complete the following table for the applicable reporting period

	Number of degree/certificate seeking students	Number of degree/certificate seeking students who completed a program at your institution during the reporting period	Number of degree/certif seeking stud who did no complete duthe report period but vostill enrolle your institu (i.e., last enrollmer record at the of the report period is now withdraw record at the of the report period is now withdraw record at the cord at the of the report period is now withdraw record at the cord at
Race/ethnicity (IPEDS categories) AMERICAN INDIAN OR ALASKA NATIVE	Number	Number	Number
	13	5	4
Race/ethnicity (IPEDS categories) ASIAN	Number	Number	Number
	15	3	8
Race/ethnicity (IPEDS categories) BLACK OR AFRICAN AMERICAN	Number	Number	Number
	302	48	126
Race/ethnicity (IPEDS categories) HISPANIC/LATINO	Number	Number	Number
	110	23	48
Race/ethnicity (IPEDS categories) NATIVE HAWAIIAN OR OTHER PACIFIC ISLANDER	Number	Number	Number
	3	1	2
Race/ethnicity (IPEDS categories)	Number	Number	Number
	1,274	277	560

WHITE			
Race/ethnicity (IPEDS categories) TWO OR MORE RACES	Number	Number	Number
	81	13	37
Race/ethnicity (IPEDS categories) RACE/ETHNICITY UNKNOWN	Number	Number	Number
	52	8	23
Race/ethnicity (IPEDS categories) NONRESIDENT ALIEN	Number	Number	Number
	77	19	41

Calendar year 2020: Enrollment status for all degree/certificate seeking students

b) Complete the following table

This table provides a historical comparison point for the current reporting period and since it is historical information it does not have to be updated on an annual basis. Institutions should submit responses in the early 2022 data collection process. However, if institutions need more time, they can submit responses in the early 2023 data collection process

Number of degree/certificate seeking students enrolled during the calendar year Number of degree/certificate seeking students who completed a program at your institution during the calendar year Number of degree/certif seeking stud who did n complete calendar yea were still enrat your institution (last enrollm record at the of the calen year is not withdraw record degree of the calen year is not withdraw record degree of the calen year is not withdraw record degree of the calen year is not withdraw record degree of the calen year is not withdraw record degree of the calen year is not withdraw record degree of the calen year is not withdraw record degree of the calen year is not withdraw record degree of the calen year is not withdraw records.

Race/ethnicity (IPEDS categories) AMERICAN INDIAN OR ALASKA NATIVE	Number	Number	Number
	12	1	5
Race/ethnicity (IPEDS categories) ASIAN	Number	Number	Number
	19	1	7
Race/ethnicity (IPEDS categories) BLACK OR AFRICAN AMERICAN	Number	Number	Number
	309	41	121
Race/ethnicity (IPEDS categories) HISPANIC/LATINO	Number	Number	Number
	110	10	52
Race/ethnicity (IPEDS categories) NATIVE HAWAIIAN OR OTHER PACIFIC ISLANDER	Number	Number	Number
	4	1	2
Race/ethnicity (IPEDS categories) WHITE	Number	Number	Number
	1,357	265	642
Race/ethnicity (IPEDS categories) TWO OR MORE RACES	Number	Number	Number
	80	11	39
Race/ethnicity (IPEDS categories) RACE/ETHNICITY UNKNOWN	Number	Number	Number
	59	6	32
Race/ethnicity (IPEDS categories) NONRESIDENT ALIEN	Number	Number	Number
	81	27	47

Calendar year 2019: Enrollment status for all degree/certificate seeking students

^

c) Complete the following table

This table provides a historical comparison point for the current reporting period and since it is historical information it does not have to be updated on an annual basis. Institutions should submit responses in the early 2022 data collection process. However, if institutions need more time, they can submit responses in the early 2023 data collection process

Number of degree/certificate seeking students enrolled during the calendar year Number of degree/certificate seeking students who completed a program at your institution during the calendar year

Race/ethnicity (IPEDS categories)

AMERICAN INDIAN OR ALASKA NATIVE Number 13 Number 4

Number 6

Race/ethnicity (IPEDS categories)

Number 23

Number 8

Number 10

Race/ethnicity (IPEDS

categories)
BLACK OR
AFRICAN

ASIAN

Number 356

Number 70 Number 138

Race/ethnicity (IPEDS

categories)
HISPANIC/LATINO

AMERICAN

Number 113

Number 18 Number 47

	pg	ozo real two rage to the	
Race/ethnicity (IPEDS categories) NATIVE HAWAIIAN OR OTHER PACIFIC ISLANDER	Number	Number	Number
	3	O	2
Race/ethnicity (IPEDS categories) WHITE	Number	Number	Number
	1,426	300	651
Race/ethnicity (IPEDS categories) TWO OR MORE RACES	Number	Number	Number
	76	15	36
Race/ethnicity (IPEDS categories) RACE/ETHNICITY UNKNOWN	Number	Number	Number
	45	6	23
Race/ethnicity (IPEDS categories) NONRESIDENT ALIEN	Number	Number	Number
	84	27	41



	Number of degree/certificate seeking students	Number of degree/certificate seeking students who completed a program at your institution during the reporting period	Number o degree/certifi seeking stude who did no complete du the reportii period but w still enrolled your institut (i.e., last enrollmen record at the of the report period is no withdraw rec
Gender (IPEDS categories) WOMEN	Number	Number	Number
	1,367	251	618
Gender (IPEDS categories) MEN	Number	Number	Number
	560	146	231
Age (IPEDS categories) AGES 25 AND OLDER	Number	Number	Number
	712	165	315
Age (IPEDS categories) AGES 24 AND YOUNGER	Number	Number	Number
	1,215	232	534
Age (IPEDS categories) AGE NOT AVAILABLE IN ADMINISTRATIVE RECORDS (E.G., IPEDS, FAFSA, ETC.)	Number	Number	Number
	O	O	O

Calendar year 2020: Enrollment status for all degree/certificate seeking students

^

b) Complete the following table

This table provides a historical comparison point for the current reporting period and since it is historical information it does not have to be updated on an annual basis. Institutions should submit responses in the early 2022 data collection process. However, if institutions need more time, they can submit responses in the early 2023 data collection process

	Number of degree/certificate seeking students enrolled during the calendar year	Number of degree/certificate seeking students who completed a program at your institution during the calendar year	Number o degree/certifi seeking stude who did no complete calendar year were still enro at your institution (i last enrollmorecord at the of the caleno year is not withdraw rec
Gender (IPEDS categories) WOMEN	Number	Number	Number
	1,420	238	710
Gender (IPEDS categories) MEN	Number	Number	Number
	611	125	237
Age (IPEDS categories) AGES 25 AND OLDER	Number	Number	Number
	876	198	368
Age (IPEDS categories) AGES 24 AND YOUNGER	Number	Number	Number
	1,155	165	579

Age (IPEDS categories)
AGE NOT
AVAILABLE IN
ADMINISTRATIVE
RECORDS (E.G.,
IPEDS, FAFSA,
ETC.)

Calendar year 2019: Enrollment status for all degree/certificate seeking students

^

c) Complete the following table

This table provides a historical comparison point for the current reporting period and since it is historical information it does not have to be updated on an annual basis. Institutions should submit responses in the early 2022 data collection process. However, if institutions need more time, they can submit responses in the early 2023 data collection process

	Number of degree/certificate seeking students enrolled during the calendar year	Number of degree/certificate seeking students who completed a program at your institution during the calendar year	Number o degree/certifi seeking stude who did no complete calendar year were still enro at your institution (i last enrollmorecord at the of the caleno year is not withdraw rec
Gender (IPEDS categories) WOMEN	Number	Number	Number
	1,465	260	681
Gender (IPEDS categories) MEN	Number	Number	Number
	674	188	273
Age (IPEDS categories) AGES 25 AND			

OLDER	Number	Number	Number
	1,119	293	429
Age (IPEDS categories) AGES 24 AND YOUNGER	Number	Number	Number
	1,020	155	525
Age (IPEDS categories) AGE NOT AVAILABLE IN ADMINISTRATIVE RECORDS (E.G., IPEDS, FAFSA, ETC.)	Number	Number	Number
	O	O	O

FTE Positions

Provide the number of full-time equivalent (FTE) positions as of the listed reporting dates by IPEDS categories. (The number of FTE positions includes all staff regardless of whether the position is funded by Federal, State, local, or other funds—including instructional and non-instructional staff and contractors—and equals the sum of the number of full-time positions plus the full-time equivalent of the number of part-time positions).

Instructional Staff

An occupational category that is comprised of staff who are either: 1) Primarily Instruction or 2) Instruction combined with research and/or public service. The intent of the Instructional Staff category is to include all individuals whose primary occupation includes instruction at the institution.

- equivalent (FTE)
 positions as of
 November 1,
 2018
 - 126

- b) Full-time equivalent (FTE) positions as of November 1, 2019
 - 133

c) Full-time equivalent (FTE) positions as of November 1, 2020

149

d) Full-time equivalent (FTE) positions as of November 1, 2021

153

Non-Instructional Staff

- a) Full-time equivalent (FTE) positions as of November 1, 2018
 - 123

- b) Full-time equivalent (FTE) positions as of November 1, 2019
 - 141

c) Full-time equivalent (FTE) positions as of November 1, 2020

145

d) Full-time equivalent (FTE) positions as of November 1, 2021

141

Accreditor Approval



a) Did your institution receive temporary approval from your primary accreditor to offer distance education?



b) Did your institution receive permanent approval from your primary accreditor to offer distance education?



c) Provide the name of your institution's primary accreditor that provided temporary and/or permanent approval

N/A

d) Are you accredited by an agency that does not have distance education within its scope of recognition and therefore relied on COVID-19 flexibilities to offer distance education?



Website Policies | API Documentation | Glossary | About the Data | Grantee Help | Data Download ED.gov